

2018

REGIONAL DISTRICT OF NANAIMO PROPERTY TAXES



CITY OF NANAIMO

REGIONAL DISTRICT OF NANAIMO (RDN) PROPERTY TAXES

You have just received your 2018 property tax notice from the province. The province collects taxes for schools, roads, policing and regional district services. The RDN receives a lump sum payment from the province in August each year. This lump sum payment goes directly toward the RDN services provided in your area.

SERVICES

The Regional District of
Nanaimo provides a broad
range of services to its
residents, with the exception
of road maintenance and
policing. The services provided by the RDN
include the following examples:

REGIONAL

Solid Waste Management

Regional Parks

Regional Growth Strategy

911 Services

Liquid Waste Management Planning

Drinking Water/ Watershed Protection

Search & Rescue Contribution Services

Community Grants

Administration

SUB-REGIONAL

Transit

Wastewater Treatment

Community Planning

Economic Development

Recreation Centres

Community Justice Contribution Services

Bylaw Enforcement

Building Inspection

Emergency Planning

LOCAL

Fire Protection

Water and Sewer Utilities

Community Parks

Street Lights

The Nanaimo Regional Hospital District (NRHD) shares the same boundaries, directors and administrative staff as the Regional District of Nanaimo. The NRHD provides capital funding for:



Nanaimo Regional General Hospital Dufferin Lodge Eagle Park Lodge Trillium Lodge Oceanside Health Centre



Capital funding is cost-shared with the province on a 60/40 basis with the NRHD's portion being 40 per cent. Island Health is responsible for delivering health care services on Vancouver Island. Island Health pools both Provincial and NRHD funding, along with other sources such as foundations, to maintain, improve and build health care facilities. The NRHD has adopted a 2018 budget of \$7.6 million resulting in a tax levy of approximately \$18.00 per \$100,000 of residential assessment. The 2018 budget includes \$3.2 million for capital equipment and minor projects, \$2.9 million for debt servicing on major capital projects and a \$1.5 million contribution into reserves to save for future projects such as a new patient tower at Nanaimo Regional General Hospital. Current capital projects planned include a new MRI, a boiler plant upgrade and an Intensive Care Unit redevelopment at the hospital.

INQUIRIES ON PROVINCIAL TAXATION AND YOUR PROVINCIAL TAX NOTICE:

Please contact Surveyor of Taxes
Toll-free: 1-888-355-2700
Or: 250-387-0555

The Property Taxes website has information on homeowner grants, the tax deferment program as well as other valuable tax information.

www.sbr.gov.bc.ca/rpt



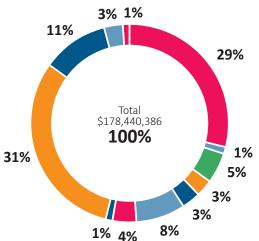
RDN services are included on your municipal or provincial tax notice. For more information on RDN services provided or to GET INVOLVED visit www.rdn.bc.ca/getinvolved or call RDN Finance toll-free: 1-877-607-4111 or 250-390-4111





REGIONAL DISTRICT OF NANAIMO REGION-WIDE 2018 APPROVED BUDGET

THE RDN RECEIVES REVENUE FROM MULTIPLE SOURCES

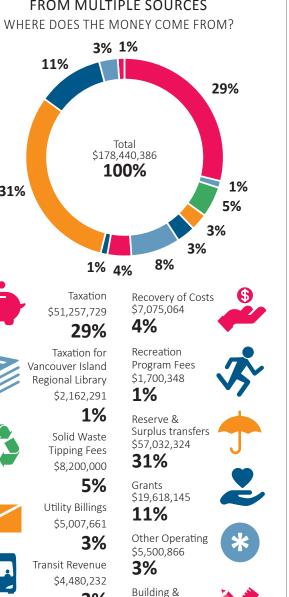


Regional Library \$2,162,291

3%

Debt Proceeds \$15,119,726

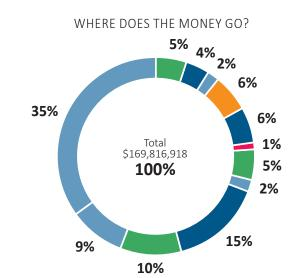
8%



Other Permits

\$1,286,000

1%



Administration & Regional **Grant Services** \$9,241,681 5%



4% Strategic & Community Development \$3,866,402



6% Recreation & Culture \$10,091,759 6%

2%

Public Safety

\$10,057,183



Building Inspection/ Bylaw Enforcement \$2,522,121 1%

Regional & Community Parks \$7.715.505 5%

Vancouver Island Regional Library Transfer \$3,103,164 2%



15% Solid Waste Management \$17,105,390 10%

Public Transit

\$25,119,974



Treatment \$14,476,950 9% Wastewater & Water Major Capital

\$59,475,180

35%



INVESTMENTS IN THE COMING YEAR:

Wastewater Treatment Upgrades \$49,475,043		
Water Services	\$7,992,097	
Solid Waste/Regional Landfill	\$2,522,932	
Fire Departments	\$3,486,202	
Transit	\$2,488,000	
Parks & Recreation	\$4,539,541	

THE RDN IS ALSO WORKING ON OTHER MAJOR PROJECTS THAT MAY IMPACT YOUR AREA. THESE INCLUDE:

2018 Local Government Elections

Transit Service Expansion - 5000 hours

Wildfire Interface Fuel Inventory Plans

Fire Services Delivery Model Review

Oceanside Area Recreation Master Plan Implementation

Zoning Bylaw 500 Modernization

Electoral Area OCP Development Permit and Temporary Use Permit Review

Sea Level Rise Planning & Flood Plain Mapping

RDN Online Map User Interface Renewal

Long-term Biosolids Site License Management Plan

Approval and Implementation of the Solid Waste Management Plan

CITY OF NANAIMO **CONTRIBUTION TO THE** REGIONAL DISTRICT OF NANAIMO

	2018	2017
City of Nanaimo contribution to RDN General Services property taxes total	\$20,174,164	\$18,235,346
Estimated RDN General Services tax rate per \$100,000 of assessment	\$88.60	\$91.60
Average residential dwelling assessment value*	\$447,025	\$383,113
Average Nanaimo General Services property tax amount**	\$417.56	\$372.93
Change from prior year	12.0%	

HOW THE FUNDS ARE SPENT IN YOUR AREA

ADMINISTRATION, REGIONAL **DEVELOPMENT & GRANTS**



8%

TRANSIT SERVICES



44%

SOLID WASTE MANAGEMENT



2%

REGIONAL PARKS



6%

WASTEWATER PLANNING AND TREATMENT



40%

NOTES: Participants in the Duke Point Wastewater Local Service Area also contribute to the Regional District specific to that service.

- * Average residential values are based on BC Assessment 2018 Completed Roll Values and may vary as a result of revisions to the roll.
- **Includes Parcel Taxes of \$21.50 (2017: \$22.00) which are levied at the same amount for each property in the specified service area.