INQUIRIES ON PROVINCIAL TAXATION AND YOUR PROVINCIAL TAX NOTICE: Please contact Surveyor of Taxes Toll-free: 1-888-355-2700

The Property Taxes website has information on homeowner grants, the tax deferment program as well as other valuable tax information. www.sbr.gov.bc.ca/rpt

INQUIRIES ON RDN SERVICES PROVIDED AND INCLUDED ON THE **PROVINCIAL TAX NOTICE, CONTACT: RDN** Finance Toll-free: 1-877-607-4111 Or: 250-390-4111

Or visit www.rdn.bc.ca

Or: 250-387-0555



REGIONAL DISTRICT OF NANAIMO (RDN) PROPERTY TAXES

You have just received your 2017 property tax notice from the province. The province collects taxes for schools, roads, policing and regional district services. The RDN receives a lump sum payment from the province in August each year. This lump sum payment goes directly toward the RDN services provided in your area.

SERVICES

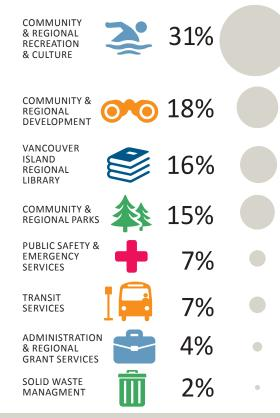
The Regional District of Nanaimo provides a broad range of services to its residents, with the exception of road maintenance and policing. The services provided by the RDN include the following examples:

REGIONAL	SUB-REGIONAL	
Solid Waste	Transit	
Management	Wastewater	
Regional Parks	Treatment	
Regional Growth	Community Planning	
Strategy	Economic	
911 Services	Development	
Liquid Waste	Recreation Centres	
Management Planning	Community Justice	
0	Contribution Services	
Drinking Water/ Watershed Protection	Bylaw Enforcement	
Search & Rescue	Building Inspection	
Contribution Services	Emergency Planning	
Grants-In-Aid	LOCAL	
Administration	Fire Protection	
	Water and Sewer Utilities	

Community Parks Street Lights

ELECTORAL AREA 'A'

	2017	2016
Area 'A' contribution to RDN property taxes total	\$1,951,724	\$1,916,639
Estimated RDN General Services tax rate per \$100,000 of assessment	\$144.60	\$155.80
Average residential dwelling assessment value *	\$358,187	\$328,037
Average Area 'A' General Services property tax amount	\$517.94	\$511.08
Change from prior year	1.3%	





2017 **REGIONAL DISTRICT**

OF NANAIMO

PROPERTY TAXES ^aⁿ^{co}⁴^e, Vancouver Nanaimo Electoral Area A 1sland Victoria

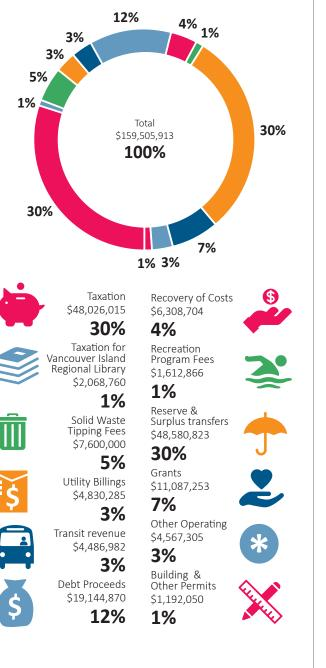
ELECTORAL AREA 'A' CASSIDY CEDAR YELLOWPOINT SOUTH WELLINGTON

NOTES: You may also have specific local taxes included on your tax notice for services such as your fire department. Local services taxes are applied on an assessment basis only to properties in the specific area. Parcel taxes are levied at the same amount for each property in the specified service area.

*Average residential values are based on BC Assessment 2017 Completed Roll Values and may vary as a result of revisions to the roll

THE RDN RECEIVES REVENUE FROM MULTIPLE SOURCES

WHERE DOES THE MONEY COME FROM?



WHERE DOES THE MONEY GO? 6% 1% 5% 2% 5% 2% 16% 4% 6% Total \$152,173,533 100% 10% 8% 35% Wastewater & Building Water Major Inspection/ Capital Bylaw Enforcement \$53,320,620 \$1,991,707 35% 1% Administration Regional & & Regional Community Parks Grant Services \$7,757,752 \$8,469,373 5% 6% Vancouver Island Water, Sewer & Regional Library Streetlighting Transfer \$6,608,675 \$2.068.760 4% 2% Strategic & Public Transit Community \$24,522,444 Development 16% \$2,989,883 2% Solid Waste Management Public Safety \$15,660,317 \$7.102.579 \checkmark 10% 5% Wastewater Recreation & Treatment Culture \$12,784,942 \$8,896,481 8% 6%

CAPITAL EXPENDITURES FOR 2017

THESE ARE THE RDN'S LARGEST INVESTMENTS IN THE COMING YEAR:

Wastewater Treatment	\$47,215,093
Water Services	\$6,105,527
Solid Waste/Regional Landfill	\$2,478,159
Fire Departments	\$1,479,500
Transit	\$2,277,550
Parks & Recreation	\$3,975,997


THE RDN IS ALSO WORKING ON OTHER MAJOR PROJECTS THAT MAY IMPACT YOUR AREA. THESE INCLUDE:

Completion of the Solid Waste Management Plan Oceanside Area Recreation Services Master Plan Regional Parks & Trails Service Review Regional Parks & Trails Master Plan Transit Service Expansion September 2017 Zoning Bylaw 500 Modernization Open data portal development for public mapping information Wildfire Interface Fuel Inventory Plans Rural Community Signage process & regulation review Morden Colliery Regional Trail Design

NANAIMO REGIONAL HOSPITAL DISTRICT

The Nanaimo Regional Hospital District (NRHD) shares the same boundaries, directors and administrative staff as the Regional District of Nanaimo. The NRHD provides capital funding for:







Capital funding is cost-shared with the province on a 60/40 basis with the NRHD's portion being 40 per cent. Health care services on Vancouver Island are delivered by Island Health. Island Health pools both Provincial and NRHD funding, along with other sources such as foundations etc., to maintain, improve and build health care facilities.

The NRHD has adopted a 2017 budget of \$7.2 million resulting in a tax levy of approximately \$20.00 per \$100,000 of residential assessment. Included in the budget is \$3.4 million for capital equipment and minor projects and a \$1.8 million contribution to reserves to save for a major project such as a new patient tower at Nanaimo Regional General Hospital. Current capital projects underway include an Electrical Energy Plant upgrade and a pharmacy upgrade at the hospital.